
# YLM-J GG 108CELL



22.8%
CELL EFFICIENCY

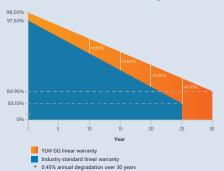
# **12 YEAR**

PRODUCT WARRANTY

# 0 to +5W

POWER SELECTION TOLERANCE

# **30 Years Linear Warranty**



YINGLISOLAR.COM



# DOUBLED STRENGTH FOR MULTIPLIED RELIABILITY

Whenever the conditions are requiring a more robust solution, our modules are the right choice. Carefully chosen materials, state of the art solar cells and our experience in manufacturing to ensure high product quality.



### **Bifacial Power**

In contrast to conventional modules, YLM GG modules can generate energy from both sides. As the backside makes use of the reflected and scattered light from the surroundings, these modules could yield significantly more power, depending upon the albedo.



# **Higher Yield**

YLM GG modules often generate more energy due to their low LID and the temperature coefficient of p-type monocrystalline silicon solar cells.



# W Higher Bifaciality

Imagine a solar module flipped upside down with its back to the sun. The amount of power that it can still produce is compared against the nameplate badge, which is the bifacialilty factor. A major advantage of choosing YLM GG modules is that the backside will perform at an industry leading of the p-type bifacial modules.



# **Higher Durability**

The double glass construction improves the long-term mechanical performance of the module. Furthermore, YLM GG modules work well in muggy conditions, and independently tested for harsh environmental conditions, such as exposure to salt mist, ammonia, dust or known PID risk factors.



# **Mechanical Performance**

Choose our specially designed aluminium framed YLM GG modules for enhanced mechanical performance and more ease of use in traditional installation methods.

## Yingli Solar

Founded in 1987, Yingli Energy (China) Company Limited, known as "Yingli Solar", is one of the world's oldest leading solar panel manufacturers with the mission to provide affordable green energy for all. Yingli Solar makes solar power possible for communities everywhere by using our global manufacturing and logistics expertise to address unique local challenges.





### **MODULE TYPE**

108DF (108 cell, p-type mono-Si, framed): YLxxxDF54 e/2 (xxx=Pmax)

Electrical Parameters at STC								
Power output	P <sub>max</sub>	w	390	395	400	405	410	415
Voltage at P <sub>max</sub>	VPmax	V	30.27	30.42	30.56	30.71	30.86	31.00
Current at P <sub>max</sub>	I <sub>Pmax</sub>	А	12.89	12.99	13.09	13.19	13.29	13.39
Open-circuit voltage	Voc	V	36.80	36.90	37.00	37.10	37.20	37.30
Short-circuit current	Isc	А	13.68	13.77	13.86	13.95	14.04	14.13
Power output tolerance	ΔP <sub>max</sub>	w	0/+5					
Module efficiency	NPmax	%	19.97	20.23	20.48	20.74	21.00	21.25
Electrical Parameters at NMO	т							
Power output	P <sub>max</sub>	w	296.85	300.63	304.34	308.17	312.03	315.80
Voltage at P <sub>max</sub>	V <sub>Pmax</sub>	V	28.87	29.01	29.14	29.29	29.43	29.56
Current at P <sub>max</sub>	I <sub>Pmax</sub> ′	А	10.28	10.36	10.44	10.52	10.60	10.68
Open-circuit voltage	Voc	V	34.98	35.08	35.17	35.27	35.36	35.46
Short-circuit current	l <sub>sc′</sub>	А	11.02	11.09	11.17	11.24	11.31	11.38
Bifacial Electrical Parameters at STC*								
Power output	P <sub>max"</sub>	w	426.86	432.33	437.80	443.27	448.75	454.22
Voltage at P <sub>max</sub> "	V <sub>Pmax"</sub>	V	30.27	30.42	30.56	30.71	30.86	31.00
Current at P <sub>max"</sub>	IP <sub>max"</sub>	А	14.10	14.21	14.33	14.43	14.54	14.65
Open-circuit voltage	V <sub>oc"</sub>	V	36.80	36.90	37.00	37.10	37.20	37.30
Short-circuit current	lsc"	А	14.97	15.07	15.17	15.27	15.37	15.47
Other Characteristics								
Bifaciality coefficient	ф	%	70 ± 5	Temperatur of lsc	re coefficient	αisc	%/°C	0.05
Nominal module operating temperature	имот	°C	39 ± 2	Temperatur of V <sub>oc</sub>	re coefficient	βvoc	%/°C	- 0.28
Measurement tolerance of Voc and Isc		%	± 3	Temperature coefficient of P <sub>max</sub>		YPmax	%/°C	- 0.35

STC:  $1000\ W\cdot m^2$  irradiance,  $25\ ^\circ C$  cell temperature, AM 1.5 spectrum according to EN 60904-3. NMOT: temperature near maximum power point at 800 W·m² irradiance,  $20\ ^\circ C$  ambient temperature,  $1\ m\cdot s^1$  wind speed. \*Bifaciality coefficient is 70%, rear irradiance is  $135\ W\cdot m^2$ .

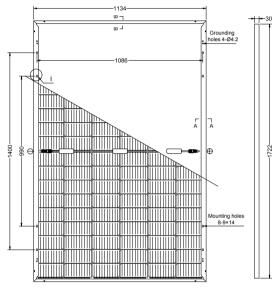
OPERATING CONDITIONS		CONSTRUCTION MATERIALS			
Max. system voltage	1500 V <sub>DC</sub>	Cell (material / number)	p-type mono-Si / 2 x 6 x 9		
Max. series fuse rating*	30 A	Glass (material / thickness)	low-iron semi-tempered glass / 2.0 mm		
Operating temperature range	- 40 °C to 85 °C	Frame (type)	anodized aluminium alloy		
Snow load, front	5400 Pa	Cable (length / cross-sectional area)	± 300 mm, can be customized / 4 mm²		
Wind load, back	2400 Pa	Plug connector (type)	match the junction box		
Hailstone impact (diameter / velocity)	25 mm / 23 m·s <sup>-1</sup>	Junction box (type / protection degree)	3 diodes / ≥ IP67		

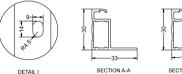
 $<sup>^{\</sup>star}\text{DO}$  NOT connect Fuse in Combiner Box with two or more strings in parallel connection.

#### PACKAGING SPECIFICATIONS

Packaging Specifications@108DF				
Dimensions (L / W / H)	1722 mm / 1134 mm / 30 mm			
Weight	24.8 kg			
Number of modules per pallet	36			
Number of pallets per 40' container*	26			
Packaging pallets dimensions (L / W / H)	1740 mm / 1110 mm / 1245 mm			
Pallet weight	927 kg			

<sup>\*</sup>Truck transport is prohibited to exceed its maximum load.





Figure@108DF unit: mm

### QUALIFICATIONS & CERTIFICATES

IEC 61215, IEC 61730, CE

ISO 9001: 2015, ISO 14001: 2015, BS OHSAS 18001: 2007









 Due to continuous innovation, research and product improvement, the specifications in this product information sheet are subject to change without prior notice. The specifications may deviate slightly and are not guaranteed.
 The data does not refer to a single module and they are not part of the offer, they only serve for comparison to different module types. The company reserves the final right to explain any of the data included here.
 Proudly made in China.



**Warning:** Read the Installation and User Manual in its entirety before handling, installing and operating Yingli Solar modules.